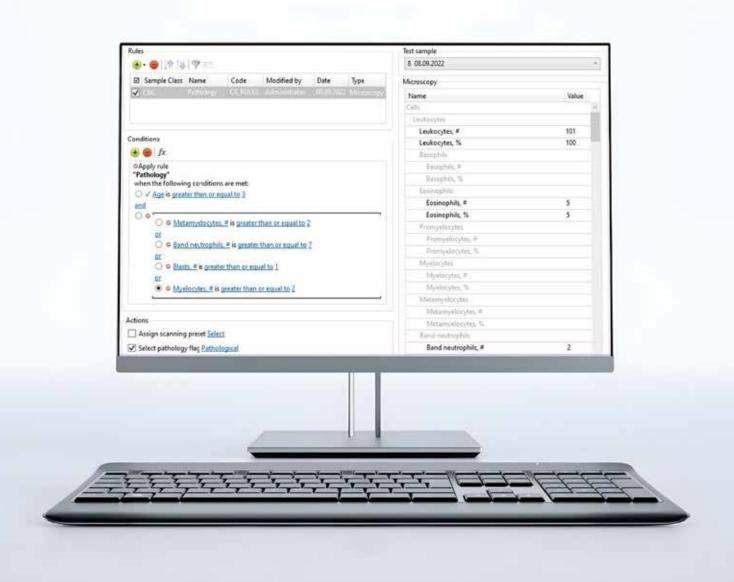
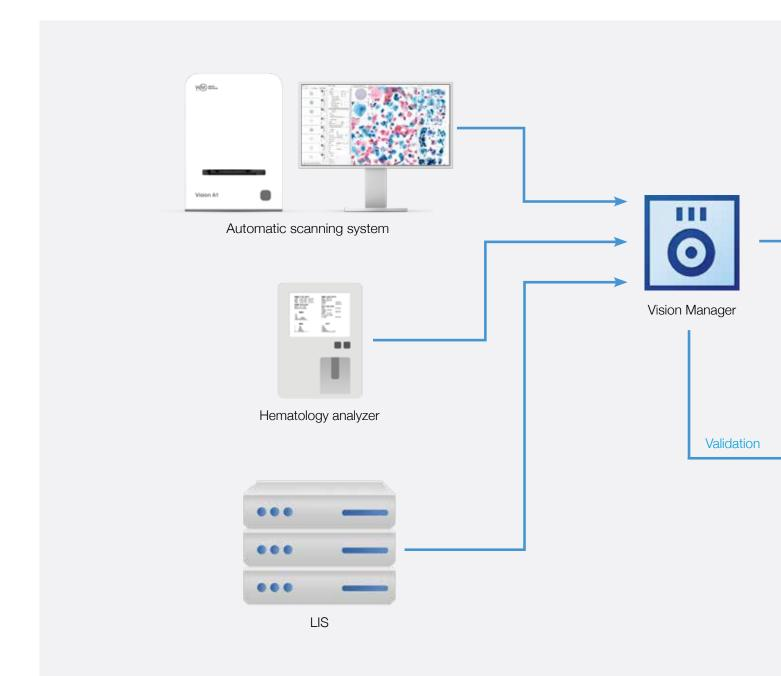


Vision Manager Automation of analysis

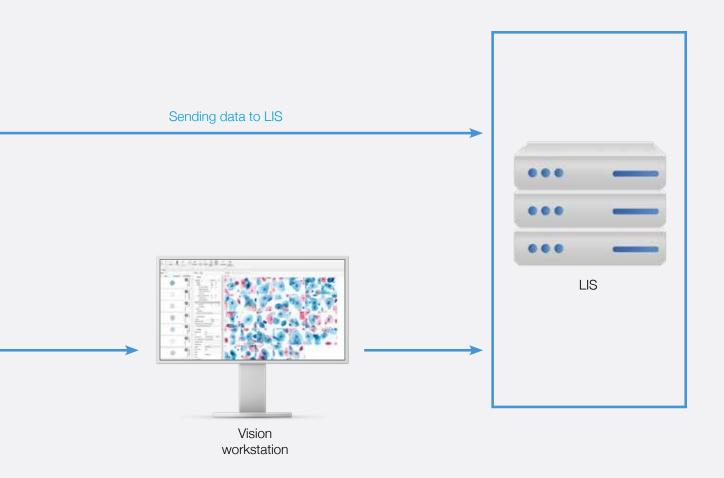


Vision Manager

Automation of analysis, data processing rules



- Obtaining data by scanning slides, from a hematology analyzer, or from LIS
- Automatic processing of data based on the set of rules for decision-making regarding microscopy



3 Results validation

4 Data storage

Key features

- · Processing of data based on the set rules and algorithms
- · Receiving data from automated scanning systems, hematology analyzers or from LIS
- · Automatic decisions on necessary actions with a sample: prescribe a doctor, change status, establish the interpretation of the result, etc.
- · Validation and control of results

Vision Manager is the ultimate workplace manager, a reflection of the real-life laboratory hierarchy that helps clinicians and lab employees to manage daily operations related to: lab customers, work stations, rules, tests, patients and users.

Vision Manager provides efficient automation of routine work processes, giving the staff more time to complete other important and non-recurring tasks. The system covers all pathological analysis profiles automatically and offers full customization. Workplaces to perform various analyses are arranged in a single working network.

Pre-classification has to be validated by the specialist reviewing the galleries of cells.

Please check the intended use and the registration in your local regulation.

Depending on the regulations of the respective region, some products may be used for research purpose only.

We reserve the right to change specification without notice.

